SHRI SHANKARACHARYA MAHAVIDYALAYA, BHILAI (C.G.)

Internal Quality Assurance Cell

STUDENTS' FEEDBACK REPORT

Session 2021-2022

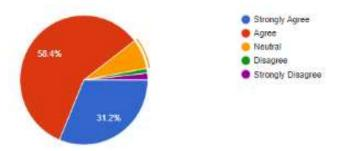
The Internal Quality Assurance Cell (IQAC) of the Shri Shankaracharya Mahavidyalaya Junwani, Bhilai (C.G.) in association with the various departments in the college, collects students' feedback on syllabus annually. A specified sample from the students in proportionate to the strength of each batch is taken for the study. A well designed and structured questionnaire is used to collect the responses. The objective of the feedback is to analyze the importance and relevance of the syllabus, and how far it has catered to the needs of the academic community. It also tries to evaluate whether the modules in the syllabus are properly sequenced, and the allocation of the classes are in proportionate to the time stipulated. The availability of the syllabus oriented books and e-resources in the library, the functional nature and activity orientation of the syllabus, the competitiveness of the syllabus with the latest advancements in the subject, the syllabus orientation of the internal evaluation system in the college, the values and ethics inculcated by it, and the career orientation of the syllabus are the various aspects, which the study has focused to delve deep with.

The report tries to give a clear picture regarding the feedback system of the college through a systematic analysis of the responses of the students on each academic year. The responses on all the ten questions in the questionnaire are analyzed separately.

Students' Feedback Report: 2021-2022

The student feedback for the current session has been analyzed as given below where the views and opinions of the student about the syllabus are evaluated in detail. The questionnaire contains 10 questions and each question is analyzed.

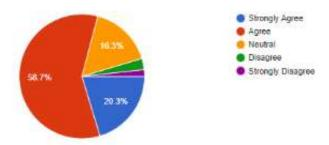
1. The syllabus is career oriented.



The responses about syllabus is career oriented are Agree. 58.4 % of the respondents have rated the fact that the syllabus is career oriented. 31.2 % of the respondents have strongly agree that the syllabus is career oriented.

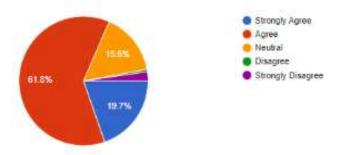
[Type here]

2. The quantum of the syllabus is in proportion with the time frame.



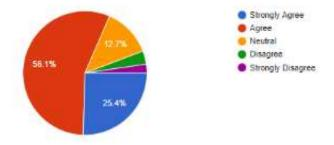
The learning outcomes in the syllabus have been analyzed as shown below. 58.7 % of the respondents state quantum of the syllabus is in proportion with the time frame and 16.3 % are neutral whereas 16.3% respondents are strongly agree

3. The assessment methods are appropriate in relation to the course.



The realistic nature of learning outcomes in the syllabus have been analyzed here. 81.0% the respondents state that assessment methods are appropriate in relation to the course. 3.2 % of the respondent's rate that assessment methods are not appropriate in relation to the course

4. The curriculum is designed to enhance employability



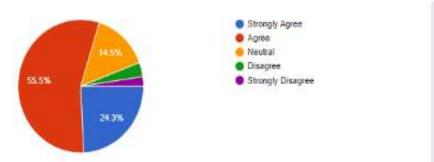
83% of the respondents respond positively to this question and opined that they are completely satisfied by the way in which the curriculum is designed to enhance employability. 12.7 % rate that they are neutral, while another 3% are disagree. Only

[Type here]



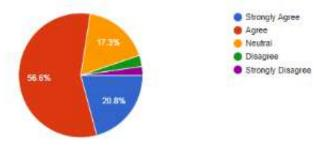
4% rate that they are completely unsatisfied by the way in which the assessment is conducted.

5. There is sufficient availability of books and reading materials prescribed in syllabus



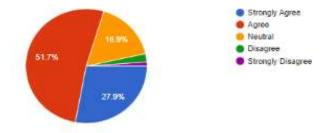
79.8 % of the respondents respond positively to this question and opine that there is sufficient availability of books and reading materials prescribed in syllabus. 14.5 % of the responses rad "neutral" and 3.4 % disagree

6. Curriculum delivery is oriented towards life skills.



The question about life skill is highly rated by the majority of the respondents (strongly agree -20.8%, agree-56.6%). While 17.3 % of the respondents are neutral, 2.9 % disagree on this.

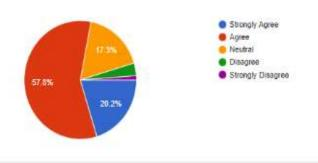
7. The course inspired me to pursue Higher studies / Research work.



[Type here]

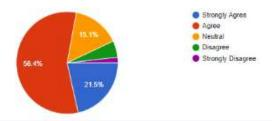
This question is highly rated by the majority of the respondents (Agree -51.7%, Strongly agree-27.9 %). While 16.9 % of the respondents are neutral, 9.6% has rated disagree and strongly disagree.

8. The syllabus enable to improve ability to formulate/ analyse/ solve



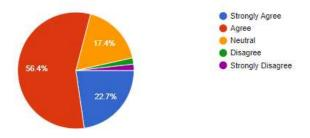
88.0 % of the respondents respond positively to this question. According to them, the syllabus enable to improve ability to formulate/ analyse/ solve. 17.3% are neutral,

9. The syllabus helped me with necessary knowledge to meet company/Industry requirements.



77.9% of the respondents responded positively to this question. 15.1 % rated neutral **7.5% disagree or strongly disagree**

10. Certificate / Add-on / life skill programmes supplement the curriculum



78.9 % responded positively to this question. According to them, Certificate / Add-on / life skill programmes supplement the curriculum. However, 17.4 % are neutral and 2.7% disagree with this opinion.

[Type here]

Suggestions

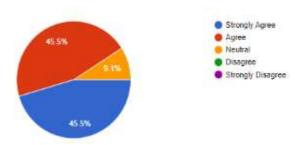
- > To conduct Youth employment programs as per industry requirements
- ➤ Arrange more remedial classes
- ➤ Increase in Certificate Training Programme
- > Programmes related to Health and Hygiene
- > Encourage participatory learning

[Type here]

TEACHERS FEEDBACK ANALYSIS

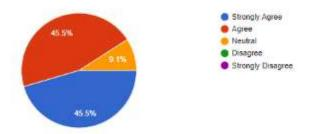
The teacher's feedback for the current session has been analyzed as given below where the views and opinions of the teachers are evaluated in detail. The questionnaire contains 10 questions and each question is analyzed.

1. Syllabus is need based



91.0% of the teachers suggested that Syllabus is need based while 9.1% of teachers are neutral

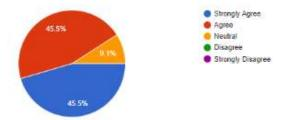
2. The course has good balance between theory and practical's



91.0% of the teachers suggested that the course has good balance between theory and practical's while 9.1% of teachers are neutral

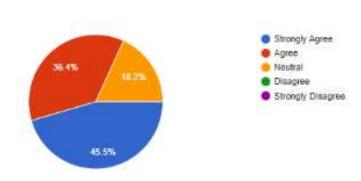
3. The syllabus of the particular subject increases the knowledge and perspective in the subject area

[Type here]



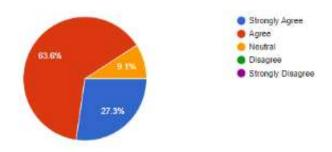
91.0% of the teachers suggested that the syllabus of the particular subject increases the knowledge and perspective in the subject area while 9.1% of teachers are neutral

4. Curriculum ensure special awareness among the students



81.9% of the teachers suggested that Curriculum ensure special awareness among the students while 18.2~% of teachers are neutral

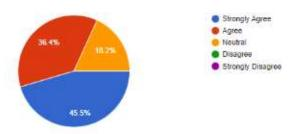
5. The curriculum is sufficient to cover the course outcomes



90.9% of the teachers suggested that The curriculum is sufficient to cover the course outcomes while 9.1% of teachers are neutral

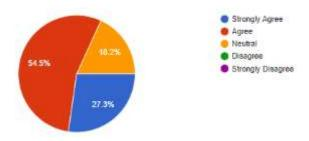
[Type here]

6. The curriculum ensures student participation in learning process



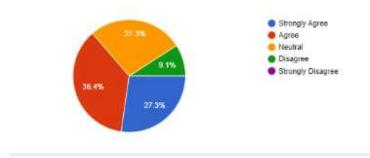
81.9~% of the teachers suggested that The curriculum ensures student participation in learning process while 18.2% of teachers are neutral

7. The aims and objectives of the syllabi are well defined



81.8% of the teachers suggested that The aims and objectives of the syllabi are well-defined while 18.2% of teachers are neutral

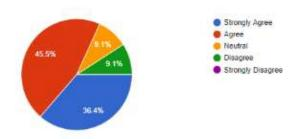
8. The syllabus is sufficient to bridge the gap between industry standards/current global scenarios and academics



[Type here]

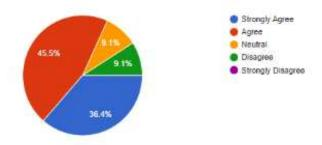
63.7% of the teachers suggested that The syllabus is sufficient to bridge the gap between industry standards/ current global scenarios and academics, 27.3% of teachers are neutral, while 9.1% of teachers are disagree

9. Curriculum enables experimental learning



81.9 % of the teachers suggested that Curriculum enables experimental learning while 9.1 % of teachers are neutral and 9.1% of teachers are neutral

10. Syllabus are ICT oriented



90.0% of the teachers suggested that Syllabus are ICT oriented while 9.1~% of teachers are neutral and 9.1% are disagree

Suggestion:

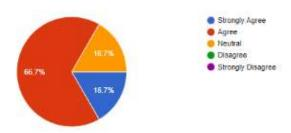
> To bridge the gap between industry standards/current global scenarios and academics

[Type here]

EMPLOYER FEEDBACK ANALYSIS

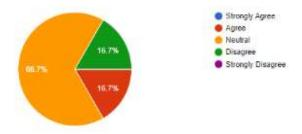
The Employer feedback for the current session has been analyzed as given below where the views and opinions of the employer are evaluated in detail. The questionnaire contains 10 questions and each question is analyzed.

1. Employee is knowledgeable/ resourceful in the work field



83.4 % responded positively to this question that employee is knowledgeable/ resourceful in the work field while 16.7% of employer are neutral.

2. The employee is updated with latest trends in the fields



83.4 % responded positively to this question that employee is updated with latest trends in the fields while 16.7% of employer are neutral.

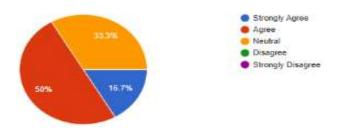
3. The employee is practical in solving issues related to work



[Type here]

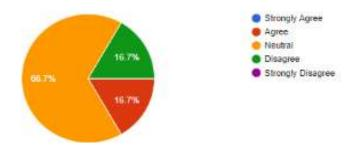
50 % responded agree to this question that employee is practical in solving issues related to work while 50 % of employer are neutral

4. The employee is more creative in executing the work



66.7 % responded positively to this question that employee is more creative in executing the work while 33.3 % of employer are neutral

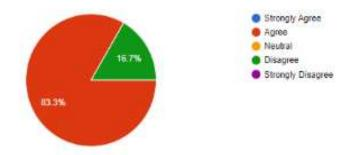
5. The employee is more analytical in assessing situations



 $16.7\,\%$ responded agree to this question that employee is more analytical in assessing situations while $66.7\,\%$ of employer are neutral and 16.7% of employer disagree

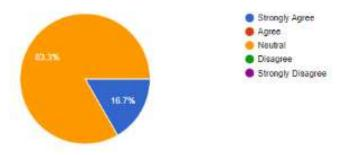
6. Employee is self-learner and has incorporated methods while working:

[Type here]



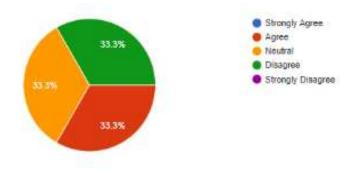
83.3 % responded agree to this question that Employee is self-learner and has incorporated methods while working while 16.7 % of employer are neutral and 16.7% of employer disagree

7. Employee mingles with everyone in the work place



16.7 % responded strongly agree to this question that Employee mingles with everyone in the work place while 83.3 % of employer are neutral

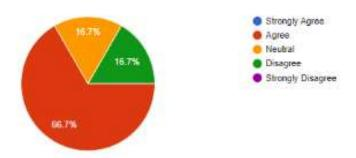
8. Employee has effective communication Skills:



[Type here]

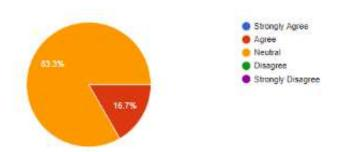
33.3 % responded agree to this question that Employee has effective communication skils while 33.3 % of employer are neutral and 33.3% are disagree

9. The employee is found to be more ethical in work:



66.7 % responded agree to this question that employee is found to be more ethical in work while 16.7 % of employer are neutral and 16.7% are disagree

10. Employee has an ability to take up extra responsibility and a readiness in handling challenging situations:



16.7 % responded agree to this question that Employee has an ability to take up extra responsibility and a readiness in handling challenging situations while 83.3 % of employer are neutral

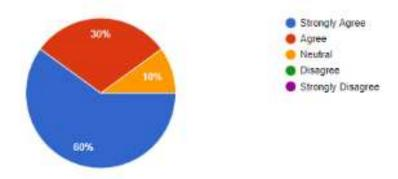
Suggestion:

- To enhance Youth employment programs as per industry requirements
- ➤ More communication skill program

[Type here]

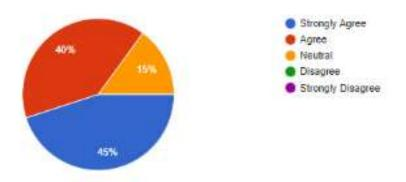
ALUMNI FEEDBACK ANALYSIS

1. Syllabus is need based:



90.0 % responded positively to this question that Alumni is found to be more Syllabus is need based while 10 % of employer are neutral

2. Course content is interesting:

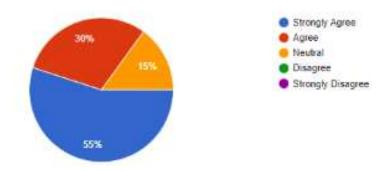


 $85.0\,\%$ responded positively to this question that Course content is interesting while 15 % of employer are neutral

[Type here]

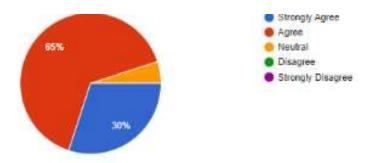
Principal
Shri Shankaracharya Mahavidyalaya
Jurwani, Bhilai (C.G.)

3. The course curriculum had fulfilled my expectations:



85.0 % responded positively to this question that course curriculum had fulfilled my expectations while 15 % of employer are neutral

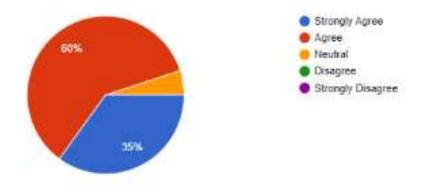
4. Awareness is provided on career option in the college:



95.0 % responded positively to this question that Awareness is provided on career option in the college while 5 % of employer are neutral

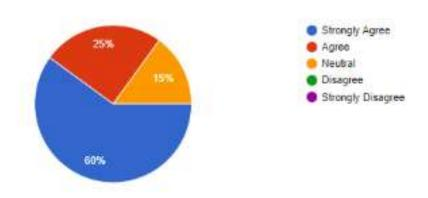
5. Academic flexibility in terms of course combination is offered in the college:

[Type here]



95.0 % responded positively to this question that Academic flexibility in terms of course combination is offered in the college while 5 % of employer are neutral

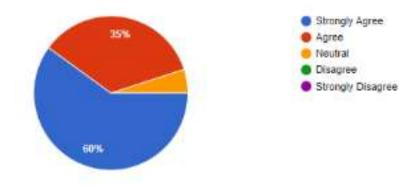
6. Usage of information communication technology (ICT) for teaching and learning is effective:



85.0 % responded positively to this question that Usage of information communication technology (ICT) for teaching and learning is effective while 15 % of Alumni are neutral

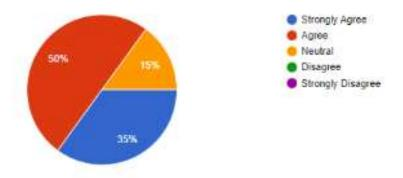
7. The curriculum helped my career enhancement:

[Type here]



95.0 % responded positively to this question that curriculum helped my career enhancement while 5 % of Alumni are neutral

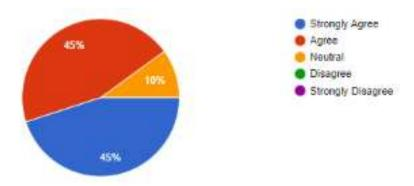
8. Awareness on issues relevant to professional ethics, gender, human values, environment and the sustainability as provided effective through syllabi:



85.0 % responded positively to this question that Awareness on issues relevant to professional ethics, gender, human values, environment and the sustainability as provided effective through syllabi while 15 % of Alumni are neutral

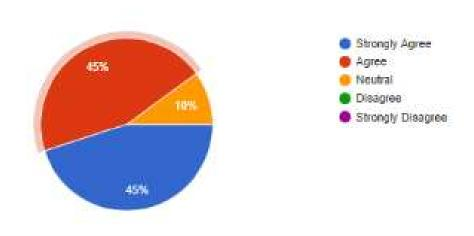
[Type here]

9. Curriculum that i have chosen helped me to enrich my life skill:



 $90.0\,\%$ responded positively to this question Curriculum that i have chosen helped me to enrich my life skill while $10\,\%$ of Alumni are neutral

10. Academic programs in the college have helped in participating global employment markets:



90.0 % responded positively to this question Curriculum Academic programs in the college have helped in participating global employment markets while 10 % of Alumni are neutral

Suggestion:

- New and latest technology programmes as per industry needs should be started
- ➤ The courses emphasize on communication skills shall be more focussed
- > Prestigious alumina were invited to give motivational talks to the students
- ➤ Alumni requested for more industrial visits

[Type here]